Indexing Quick Start Guide

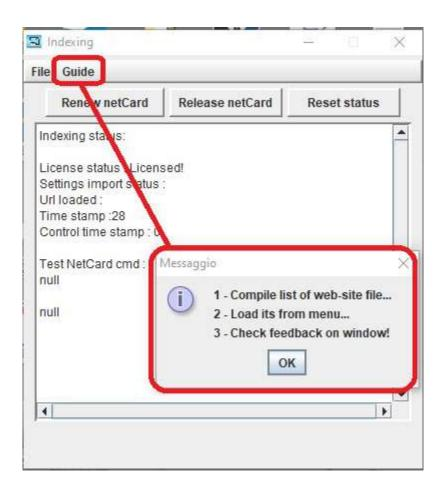
Indexing can work in demo mode or licensed mode. In demo mode you cannot manage the navigation programming in the sites. There is a fixed navigation to see the correct functioning of the application.

Let's see now the correct sequence for its use:

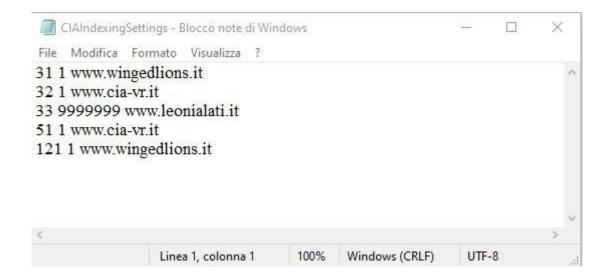
1. Open the "Indexing" application



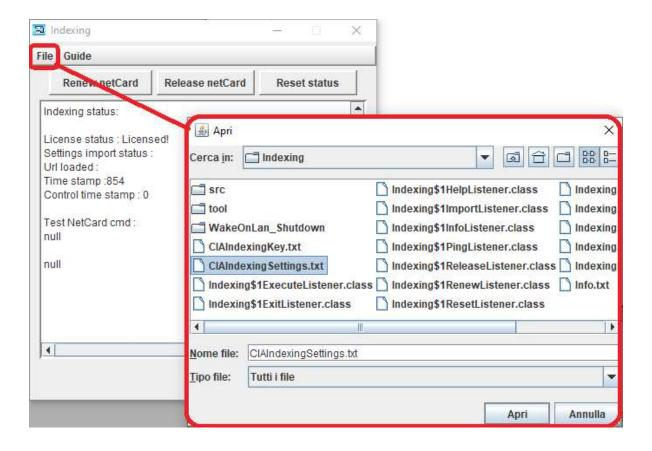
2. Read the help in the "Guide" menu:



3. Program the file related to WEB navigation



4. Import the programmed file via the "Indexing" menu:



5. Check that the "Indexing" status is correct and the timestamp is running:

